facts & figures: main outcomes from the 2018 survey

FINAL DATA REFERENCE YEAR 2017

ANNEX TO THE PRESS RELEASE

ASD-EUROSPACE The Space group in ASD

Annex to Press Release - June 14th 2018 - FINAL

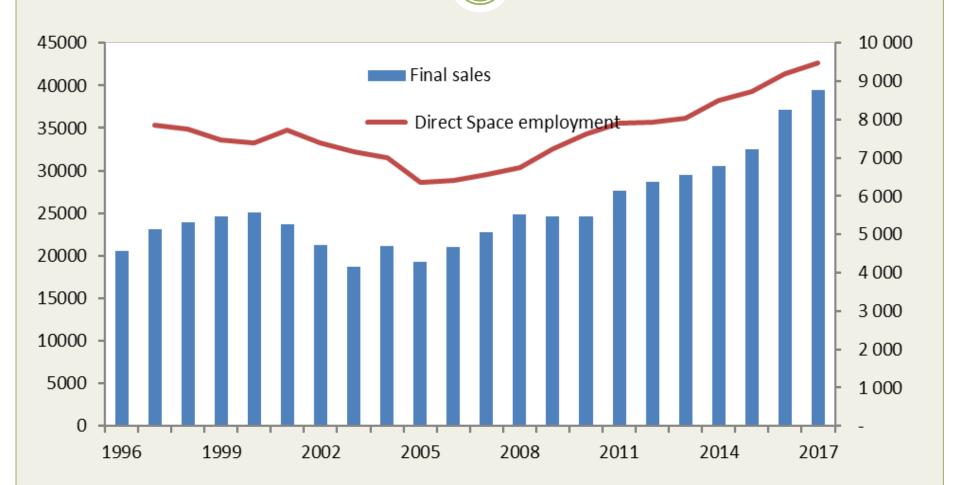
Key facts in 2017

• Final sales worth 8.76 B€ (+6.2%)

- Direct industry employment 42 664 FTE (+3.2%)
- Women represent about 21% of space industry employees.
- European space sector is facing an unprecedented long series of growing sales.
 - Growth of sales to European customers was very important in 2017 (+703 M€) compensating largely the decrease in exports (-188 M€).
 - Growth on European market segments was supported mainly by increased commercial sales, including European private operators (+339M€) and operational launcher systems (+107 M€).
 - Military customers also represented a segment in growth (+197 M€)
 - Sales to ESA remained globally stable, with a notable reduction of launcher development sales, compensated by growth in satellite applications (mostly Earth Observation).
 - On export markets, the main segment in decrease was the segment of private satellite operators (-241 M€).
- As with previous years, the improvement of sales has supported growing employment in the sector, although not proportionally.
 - In the past decade, the average value of final sales per worker has improved by 37%.

ASD-EUROSPACE

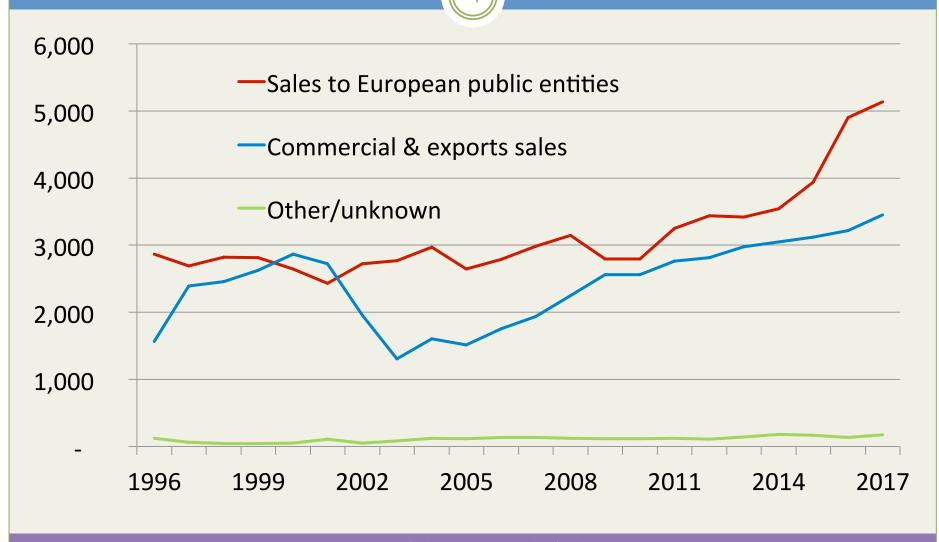
European Space industry sales (current M€ - RIGHT) & employment (FTE - LEFT)



Annex to Press Release - June 14th 2018 - FINAL

ASD-EUROSPACE

European Space industry sales by main customer segment (current M€)

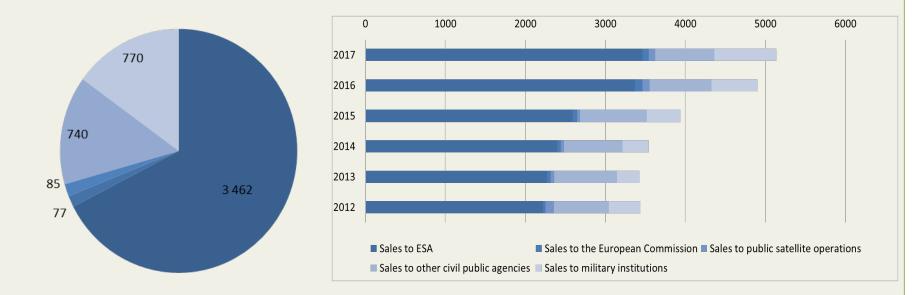


Annex to Press Release - June 14th 2018 - FINAL

ASD-EUROSPACE

European institutional customers

 Institutional programmes promoted by European governments represent more than half of European industry's business (59% in 2017, 5.1 B€).



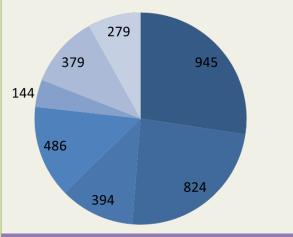
- Sales to European institutional customers by procuring entity (M€) 2017
 - Note : among the total Sales to ESA in 2017, the European Commission and Eumetsat programmes delegated to ESA represent respectively an estimated 500M€ and 150M€ worth of revenues for the sector.

ASD-EUROSPACE

Commercial customers & exports

Commercial markets represent 41% of industry sales in 2017 (3.5 B€).
EUROPEAN SPACE INDUSTRY SALES -

EUROPEAN SPACE INDUSTRY SALES -COMMERCIAL MARKET BY CUSTOMER SEGMENT - 2017 - M€



Sales to Arianespace

- Sales to private satellite operators (EU)
- Sales to private satellite operators (RoW)
- Sales to other companies in the
 - sector (RoW)
- Sales to public satellite
- operators (RoW))
- Sales to civil public agencies
 - (RoW)
- Sales to military institutions



Annex to Press Release - June 14th 2018 - FINAL



